



E26/E39 LED Round Retrofit Kit

BRIGHTEN YOUR LIFE NEW LED TECHNOLOGY THAT ALLOWS THE COEXISTENCE

RoHS



CE



Benefits

- 1.MH/HPS/HID/MHL/CFL lamp retrofit
- 2.Screw Base Direct Install by bypass ballast
- 3.100% Die Casting Heat Sink
- 4.Universal Base E26/E27/E39/E40
- 5.ETL CETL CE ROHS listed



Features

- 1. Beam angle: 120 degrees.
- 2. Aluminum fins heat sinks and active air exchanging cooling system in order to speed up heat dissipation.
- 3. It's major to replace the CFL/MH/HID/HPS.
- 4. Green, energy saving, long and reliable life of 50,000 hours.
- 5. No RF interference, No IR/UV radiation ,no mercury pollution.
- 6. Wide colour availability in degrees Kelvin(K),2700-6700K.
- 7. Streamline exterior design, beautiful appearance.
- 8. Environment friendly ,energy saving (70~80%).
- 9. Special circuit design, each LED work separately, avoiding the single broken LED influence problem.
- 10.New temperature protection module.

Application

- 1.Area Light/Shoesbox Light.
- 2.Wall Pack Light/Sports Light/Post Top Light.
- 3. Canopy Light/Garage Light/Ceiling Light.
- 4.Flood Light/Pole Light.
- 5.High/Low Bay Light.
- 6.Roadway Light/Street Light/Billboard Light.







90 $^\circ\,$ adjustable backet

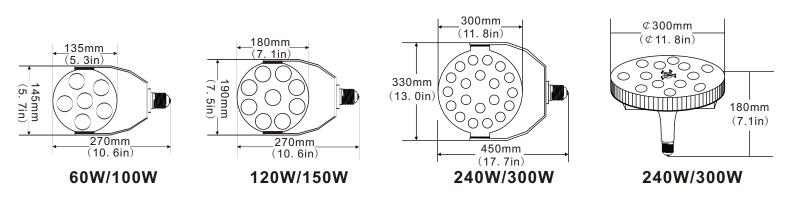


SPECIFICATIONS

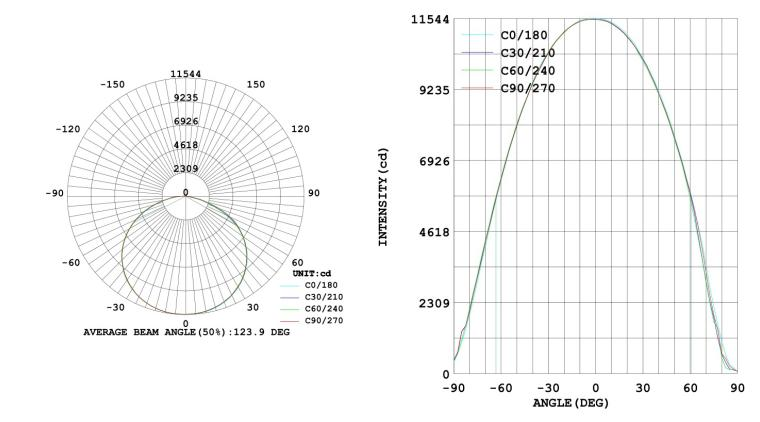


Power	60W	80W	100W	120W	150W	240W	300W			
Model	SDD-60WD1	SDD-80WD1	SDD-100WD1	SDD-120WD1	SDD-150WD1	SDD-240WD1	SDD-300WD1			
Luminous Flux	7800lm	10400lm	13000lm	15600lm	19500lm	31200lm	39000lm			
Replacement	HPS 200W	HPS 250W	HPS 300W	HPS 400W	HPS 600W	HPS 700W	HPS 1000W			
DLC certification (only -E39)	Y	Pending	Y	Pending	Y	Y	Y			
	SDD-150WD1-HV & SDD-300WD1-HV									
Light Source	SMDLED									
Luminous Efficacy	>130lm/w									
Operation Temp.	-40 to +45℃									
ССТ	2700K SW / 3000K WW / 4100K NW / 5000K DW / 5700K CW									
CRI	80+									
Life Span	50,000 hours at 25℃									
Voltage	(SDD-XXX)100-277VAC/50-60HZ (SDD-XXX-HV)200-480VAC									
Driver	UL listed dimmable power supply									
Dimming	3 in 1 Dimming Driver(1-10VDC,10V PWM signal ,resistance)									
Beam Angle	120°									
Lamp Base	E26/E27/E39/E40									
Bracket Optional	Option: L-shaped bracket									
PF	>0.95									
Warranty	5Years									

DIMENSIONAL DRAWING



LUMINOUS INTENSITY DISTRIBUTION





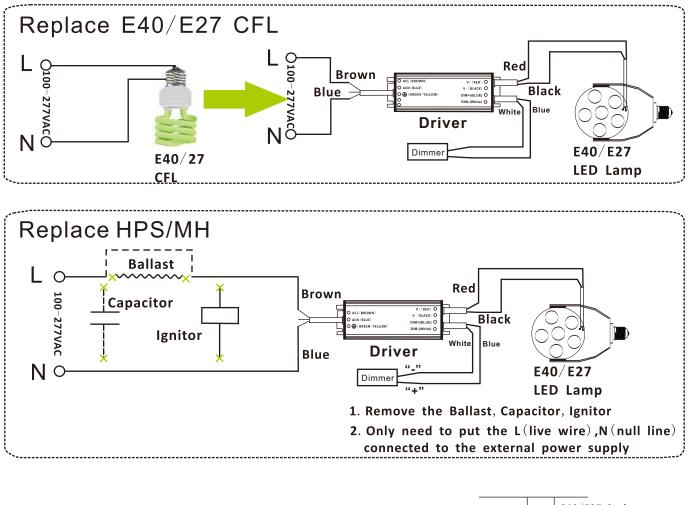
By using our 100W E40 retrofit kit to replace 300W Metal Halide bulb for outdoor parking lot shoebox fixtures, the customer is now able to save a lot per month from his electric bill.

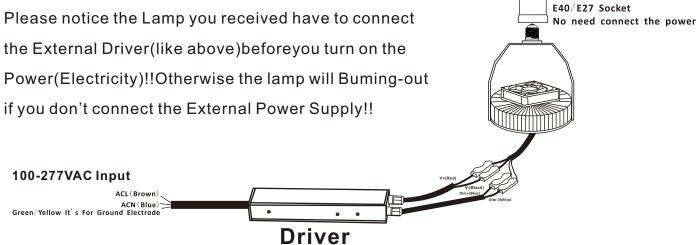


- Don't take the LED lamp apart.
- The LED lamp must work under the right voltage according to the specification.
- Must remove the Ballast, Capacitor, Ignitor before installing our LED Light.

INSTALLATION

Normally. The traditional lamp has the ballast or capacitor or ignitor, like HPS,MH.









L-shaped bracket

Installation





1.Adjust the bracket angle to your own needs, fixed bracket tightly. Then follow your own need to select the appropriate holes in the L-shaped bracket, the L-shaped bracket fixed on the bracket with two screws.





2.Follow your own need to select the appropriate holes in the L-shaped bracket, the L-shaped bracket fixed inside the lamp housing with two screws.







3. Make sure that the lamp firmly fixed and completed.

PACKING INFO



Items	Packaging unit	Carton Size(mm) (L*W*H)	N.W	G.W	Volume weight
60-100W	12pcs/CTN	700*590*370mm	15.9kg	17.3kg	31.0kg
120-150W	12pcs/CTN	700*590*370mm	26.6kg	28.0kg	31.0kg
200-300W	3pcs/CTN	520*380*390mm	12.1kg	13.5kg	16.0kg